

WSFx Global Pay Limited

Formerly known as "Wall Street Finance Ltd."

Unit 622, 6th Floor, The Summit Business Bay - Omkar, M.V. Road, Opp. PVR Cinema, Chakala, Andheri (East), Mumbai - 400 093. CIN No. L999999MH1986PLC039660

Date: 23rd May 2023

To, The Manager, Department of Corporate Services, BSE Limited Phiroze Jeejeebhoy Towers, Dalal Street, Fort, Mumbai – 400 001

Subject: <u>Investors Presentation for the quarter & financial year ended 31st March.</u> <u>2023</u> Scrip ID: WSFX Scrip Code: 511147

Dear Sir/Madam,

In terms with Regulation 30 of the SEBI (Listing Obligations and Disclosure Requirements) Regulations, 2015, please find attached herewith a copy of Investor's/ Analysts Presentation on Financial Results for the quarter and financial year ended 31st March, 2023.

You are requested to take the same on your record.

Thanking You,

Yours faithfully,

For WSFx Global Pay Limited (Formerly known as Wall Street Finance Limited)

Manisha Lakhotia Company Secretary & Compliance Officer

Encl: As above

B

22 62709600

info@wsfx.in





Your Global Payments Partner

Investor Presentation Q4 & FY 2022-23



1 | © WSFx Global Pay Limited





WSFx Global Pay Limited.

RBI Licensed Authorized Dealer Category II with over 30 Years vintage. Listed in BSE. ISO 27001 Certified.



Provide Forex & Outward remittance with key focus on Corporate & Student Segments.



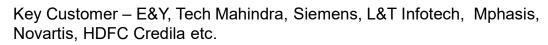
Deal in Foreign Currency, Prepaid Forex Cards & Outward remittance Services in partnership with Yes Bank, Indusind Bank, HDFC Bank, IDFC Bank, RBL, ICICI Bank etc.



WSFx Smart Currency Card, Co - branded VISA Prepaid Forex Card with Multi Currency & INR Wallet with Smart App.



Digital Solutions for Corporate, Agent Partner and D2C App for Leisure & Student Segment





Pan India Network of 16 Branches & 220+ Strong team.




2 | © WSFx Global Pay Limited



WSFx Smart Currency Card

- Smart App enabled card management
- Worldwide acceptance at 31.4 million
 VISA merchant outlets
- International and domestic acceptance
- Contactless NFC enabled
- Wallet to Wallet transfer
- Remote Reload facility
- Encash to INR wallet
- 24X7 access to your funds
- Safe and Secure

Multicurrency Forex and INR Card





Card Management

Get Live forex rates View Live Rates on Dashboard for transparent forex booking

Generate PIN Generate / Change Card PIN online

Monitor transaction history Know and track your forex card transaction history

Transfer between wallets Easy interoperation of currency from one currency wallet to another

Check wallet balances Know individual wallet balances for easy tracking

Temporarily Card Block

Temporarily block your card on a click in case of misuse or card loss



3 | © WSFx Global Pay Limited

Investor Presentation Q4 FY 2022 – 2023

ISA

Digital Platforms & Solutions





Launch of WSFx Global Pay App

Forex Super App for Retail Customers ...

Features

UI / UX: We have Introduced a Forex Industry-leading UI experience & Engagement

Easy On boarding: Improved On-boarding Flow and Auto profile population

Fast Processing: Simplified Remittance and Forex Card Management Flows

Order Management – Order History, Pending Orders completion and Reorder Option for Seamless order booking

Multiple Payment Options - Book Now & Pay Later, Lets you lock-in the Forex Rate of your order and pay the pending amount in 48 hours and Offline Payments

Travel Insurance: Book Travel insurance, you can now avail a coverage ranging from 50,000 USD to 1 million USD

Security: Fully encrypted APIs and other security enhancements to safeguard your personal and financial information.



Investor Presentation Q4 FY 2022 – 2023

5 | © WSFx Global Pay Limited

JUST LAUNCHED

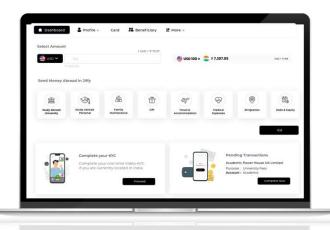


Launch of WSFx Global Pay Platform for Agent Partners



Features

- ✓ Complete Digital Process for customer onboarding and transaction processing
- ✓ Easy 4 step process for Remittance and Cards
- ✓ Integrated digital KYC solution
- ✓ Secure & Compliant
- ✓ Transparent, fast & cost effective
- \checkmark High visibility of transaction
- Easy integration with partner website and app



Forex & Remittance Platform as a Service for Partner Network

Partner Benefit

- ✓ Offer forex and cross border payments to customers through their own digital eco system with single sign on process
- ✓ Integrated with WSFx Smart Agent Platform
- ✓ Forex & Remittance pay link
- ✓ Custom pricing
- \checkmark Transparent revenue module
- ✓ Advance MIS

6 | © WSFx Global Pay Limited



Performance Highlights



Profitable FY 22-23 Post Covid...

Overall growth in Key segment of Students Fee & Living expenses, Corporate and Personal remittances and adoption to Digital Platforms by the various customer Segments.

FY 2022-23 Highlights

- GTO at INR 3264 Cr. from INR 2283 Cr for FY 22, growth of 43% YOY
- NR at INR 22.40 Cr from INR 14.32 Cr. For FY 22, growth of 56% YOY
- Expenses at INR 20.58 Cr from INR 17.93 Cr, for FY 22, increase of 15%YOY
- PBT at INR INR 0.90 Cr from loss of INR 6.35 for FY 22.
- PAT at INR 1.23 Cr from loss of INR 4.51 Cr for FY 22.

Q4 FY 2022-23

- GTO at INR 961 Cr from INR 757 Cr, for Q3, growth of 27% QnQ
- NR at INR 6.22 Cr from INR 5.40 Cr, for Q3, growth of 15% QnQ
- Expenses was INR 5.37 Cr from INR 5.07 Cr., for Q3, increase by 6%
- PBT at INR 0.49 Cr from INR 0.34 in Q3.





FY 22-23 – Q4 & Annual Performance Compare

Particulars (INR Lakhs)	Q4/22-23	Q4/21-22	% Inc
Revenue from Ops	1,269.87	715.99	77%
Other Income	37.16	60.48	-39%
PBT	48.58	(244.10)	
PAT (After OCI)	44.93	(177.62)	

Q4/22-23 & Q4/21-22 Performance & Comparison

Q3/22-23 & Q2/22-23 Performance & Comparison

Particulars (INR Lakhs)	Q4/22-23	Q3/22-23	% Inc
Revenue from Ops	1,269.87	1,120.01	13%
Other Income	37.16	35.78	4%
PBT	48.58	34.13	
PAT (After OCI)	44.93	34.13	

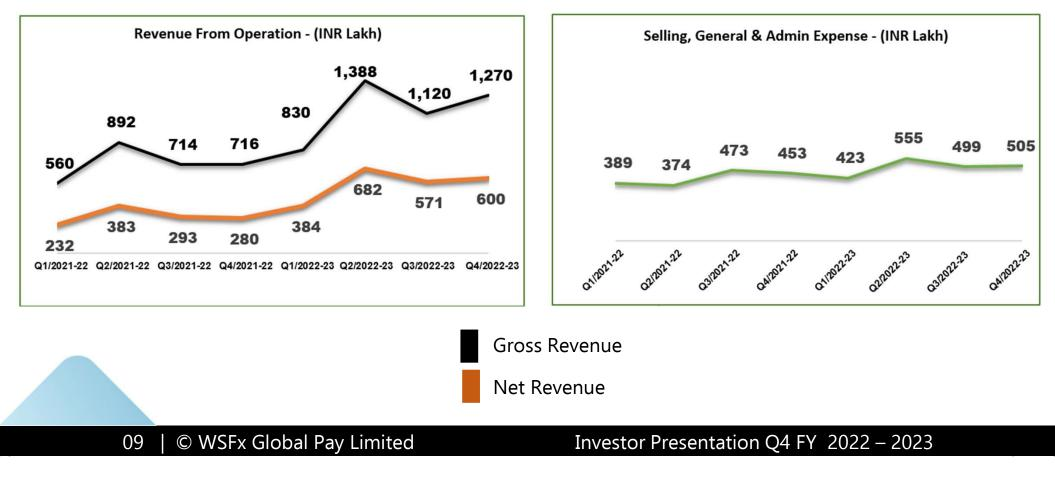
2022-23 & 2021-22 Performance & Comparison

Particulars (INR Lakhs)	2022-23	2021-22	% Inc
Revenue from Ops	4,607.83	2,881.67	60%
Other Income	134.57	129.10	4%
PBT	89.90	(634.55)	
PAT (After OCI)	123.18	(450.98)	

8 | © WSFx Global Pay Limited



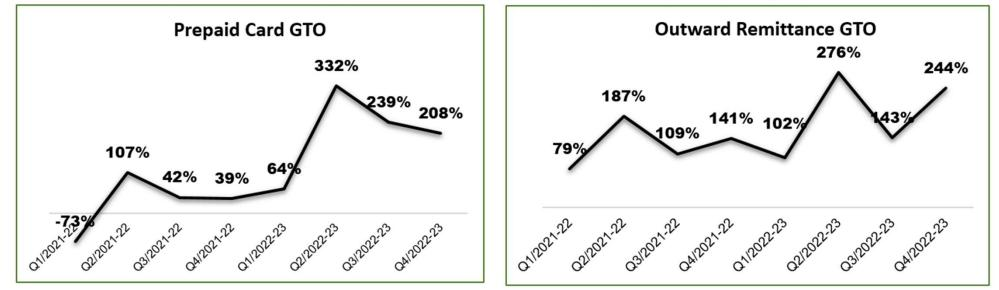
Comparative Charts Q on Q – Revenue & Expenses





Priority Segments

- Primary Focus on Students & Millennials for their University Fee Payments. Living expenses.



Notes:

- The growth on both charts are pegged on Q1/2018-19 as the base year and growth are shown on the base year
- Prepaid cards and outward remittance segment seasonality (students) and hence the spike in Q2 is seen in the above graph

10 | © WSFx Global Pay Limited



Qtly / FY Results

Profit and Loss Account – Abstract (Standalone)

FY 2022-23 FY 2021-22 Q4 Q3 Q2 Q1 TOTAL Q4 Q3 Q2 TOTAL Particulars Q1 (Audited) (Unaudited) (Unaudited) (Unaudited) (Audited) (Audited) (Unaudited) (Unaudited) (Unaudited) (Audited) Revenue from Operations 1,387.93 4,607,83 715.99 559.86 2.881.67 1.269.87 1,120.01 830.02 714.01 891.81 706.43 446.52 327.94 Less: Direct Cost 669.61 548.91 2,371.47 436.05 421.09 509.31 1,694.39 Revenue from Operations Net 1.187.28 571.10 681.51 2.236.36 279.94 292.92 231.92 600.26 383.50 382.50 35.78 35.30 Other Income 37.16 26.33 134.57 60.48 21.64 25.01 21.97 129.10 Total Revenue 637.42 606.87 716.81 409.83 2.370.93 340.42 314.56 407.51 253.89 1.316.38 1,689.09 Selling, General & Admin Exp 555.43 422.78 1,981.32 473.30 373.74 388.91 504.61 498.50 453.14 Provisions EBIDTA (12.96)(158.74)(372.71)108.37 161.38 (112.72)33.77 132.81 389.61 (135.02)17.99 Finance Cost 30.34 24.56 21.93 94.83 27.74 15.11 18.25 7.00 68.10 EBDTA 114.82 78.03 136.82 (34.89)294.78 (140.46)(173.85)15.52 (142.02)(440.81)51.28 66.24 43.90 43.46 204.88 103.64 30.76 29.63 29.70 193.73 Depreciation PBT (86.17)(244.10)(204.61)(171.72)(634.54)48.58 34.13 93.36 89.90 (14.11)Tax Expense (192.66)(0.00)(26.88)(26.88)(71.96)(62.72)(53.58)(4.40)Other comprehensive income (3.65)10.04 (5.48)(1.20)(2.81)0.39 6.39 (9.10)PAT 34.13 103.39 (59.28)123.18 (177.62)(143.09)(12.52)(117.75)(450.98)44.93

11 | © WSFx Global Pay Limited

Investor Presentation Q4 FY 2022 – 2023

INR Lakhs



Results

AUDITED FINANCIAL RESULTS FOR THE QUARTER AND YEAR ENDED MARCH 31, 2023

(Rs. in Lakhs) Quarter Ended Year Ended Sr. Particulars 31-Mar-23 31-Dec-22 31-Mar-22 31-Mar-23 31-Mar-22 No. (Audited) (Unaudited) (Audited) (Audited) (Audited) 1 Income from Operations 715.99 4,607.83 a) Revenue from Operations 1,269.87 1,120.01 2.881.67 b) Other Income 37.16 35.78 60.48 134.57 129.10 1,155.79 776.47 4,742.40 3,010.77 Total Revenue 1,307.03 2 Expenses a. Employee benefits expense 330.03 381.86 290.74 1.383.47 1.089.47 b. Finance Costs 17.99 30.34 27.74 94.83 68.09 c. Depreciation & Amortization expenses 66.24 43,90 103.64 204.87 193.74 548.94 436.15 2,370.98 1,690.27 d. Brokerage and commission 669.61 e. Other Expenses 174,58 162.31 598.34 603.74 116.62 1,258.45 1.020.58 4,652.49 3,645.32 Total Expenses 1,121.66 Profit / (Loss) before exceptional 3 48.58 34.13 (244.11)89.91 (634.55)items (1-2) Exceptional Items 4 Net Profit / (Loss) before tax (3+4) 5 48.58 34.13 (244.11)89.91 (634.55)6 Tax Expense a. Current tax -(26.88) b. Deferred Tax 71.96 (192.66)48.58 7 Net Profit / (Loss) after tax (5+6) 34.13 (172.15)116.79 (441.89)8 Other comprehensive income (OCI) (3.65)(9.09)(5.48)6.39 (Net of taxes) 9 Total comprehensive income (7+8) 44.93 34.13 (177.63)123.18 (450.98)10 Paid-up Equity Share Capital 1,159.84 1,159.84 1,159.84 1,159.84 1,159.84 (Face Value Rs. 10/- each) 11 Reserves Excluding Revaluation Reserves as per Balance Sheet of 1,585.62 1,527.19 1,360.35 1,585.62 1,360.35 previous accounting year 12 Earning per share (EPS) of Rs. 10 each (not annualised for quarter ---ended) (a) Basic 0.29 (3.81)0.42 (1.48)1.01 (b) Diluted 0.42 0.29 (1.48)1.01 (3.81)







WSFx Global Pay Limited

Unit 622, 6th Floor, The Summit Business Bay M. V. Road, Opp. to PVR Cinema, Chakala, Andheri (East), Mumbai - 400093



æ

022 62709600

www.wsfx.in



info@wsfx.in

Branches

Ahmedabad, Amritsar, Bangalore, Chandigarh, Chennai, Coimbatore, Delhi, Goa, Hoshiarpur, Hyderabad, Jalandhar, Kochi, Kolkata, Ludhiana, Mumbai, and Pune. **Thank You**



log https://www.instagram.com/wsfx_in/





13 | © WSFx Global Pay Limited



Disclaimer

- The material in this presentation has been prepared by Wall Street Finance Limited and is general background information about Wall Street's activities current as at the date of this presentation. This information is given in summary form and does not purport to be complete.
- Information in this presentation, including forecast financial information, should not be considered as advice or a recommendation to investors or potential investors in relation to holding, purchasing or selling securities and does not take into account your particular investment objectives, financial situation or needs. Before acting on any information you should consider the appropriateness of the information having regard to these matters and in particular, you should seek independent financial advice.
- This presentation may contain forward looking statements including statements regarding our intent, belief or current expectations with respect to Wall Street's businesses and operations, market conditions, results of operation and financial condition and specific provisions.
- Readers are cautioned not to place undue reliance on these forward looking statements. Wall Street does not undertake any obligation to publicly release the result of any revisions to these forward looking statements to reflect events or circumstances after the date hereof to reflect the occurrence of unanticipated events.
- While due care has been used in the preparation of forecast information, actual results may vary in a materially positive or negative manner. Forecasts and hypothetical examples are subject to uncertainty and contingencies outside Wall Street's control. Past performance is not a reliable indication of future performance.

14 | © WSFx Global Pay Limited